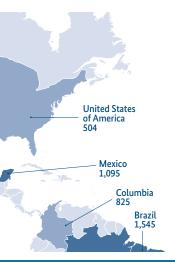
Recognition of foreign professional qualifications*

(Results of the BIBB Recognition **Monitoring Project)**

Applications by countries of training 2012 bis 2020

0-500 applications 501 – 1,000 applications ■ 1,001 – 2,000 applications ■ 2,001 – 5,000 applications ■ über 5,000 applications



Lithuania Netherlands Belarus 1.209 3.615 Poland 12.912 United Kingdom 858 Bel Ukraine 5,967 Czech Republic 2,682 Slovakia 1,965 Austria France 618 6,231 Hungary 6,150 Romania 15,165 Italy 5.808 Portugal 942 Croatia 5,220 Moldova 1,023 Slowenien Bulgaria 3,6<u>69</u> 621 Kosovo 2,781 Bosnia and Herz-Spain 4,383 egovina 16,110 Turkey 5,127 North Macedonia Albania 2,802 5,025 Greece 4.284 Russian Federation 6,504 eorgi Kazakhstan 2,052 Azerbaijan 1,31<u>4</u> China Tunisia 2,904 14,016 Iran 3.261 Morocco Algeria 591 Libya 1.206

Saudi Arabia 660

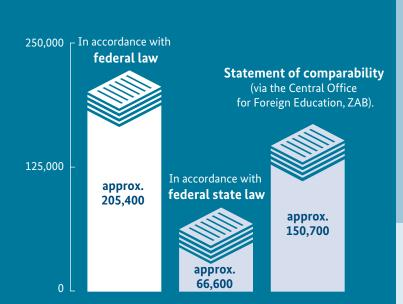
Recognition in accordance with federal law/federal state law and statement of comparability

Around 422,700 applications 2012-2020

1,37

Egypt 3,432

Jordan 1.092



A recognition procedure is conducted in accordance with federal or federal state law depending on the profession. A ZAB statement of comparability may also be carried out for non-regulated higher education qualifications.

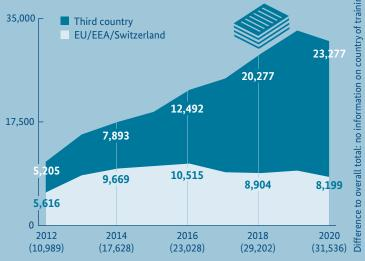
Applications in accordance with federal law 2012–2020 - by countries of training (cat.)

Vietnam

645 Philippines 7,872

India 3,576

Iraq 1.542



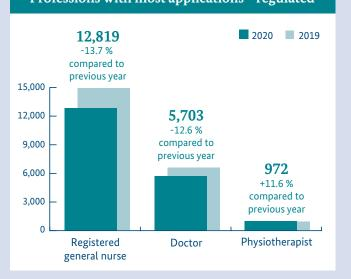


Almost 120,000 fully recognised qualifications 2012 to 2020

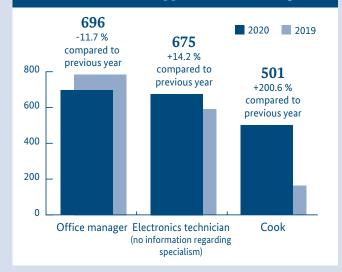


No equivalence in only around 5,600 cases





Professions with most applications - non-regulated



Around **74 percent** of all applications made in 2020 were in a

medical healthcare profession.

29,889 notices regarding

regulated professions

55.0 % full equivalence

2.2 % negative

42.8 % resulted in a notice "imposing"

a compensation measur



36,696 recognition procedures in 2020 in which a decision was reached

Almost **35 percent** of all applications made in 2020 were submitted from abroad.

6,807 notices regarding

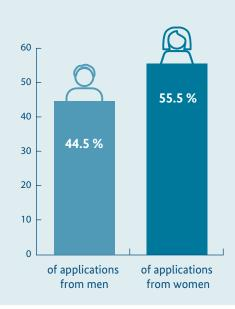
non-regulated professions

48.8 % full equivalence

negative

46.9 % partial equivalence

Women submitted more applications for recognition in 2020 than men.



Further information available at: anerkennung-in-deutschland.de bq-portal.de anabin.kmk.org bibb.de/anerkennungsmonitoring

Bundesinstitut für

Berufsbildung

* Insofar as nothing to the contrary is stated, all data presented relates to professions which are governed by federal law. Source: a) official statistics pursuant to § 17 of the Federal Professional Qualifications Assessment Act (BQFG) or pursuant to the respective federal state laws governing the professions which make reference to § 17 BQFG. Calculations by the statistical offices and BIBB. Rounded values; b) Statistics of the Central Office for Foreign Education (ZAB). Calculations by the ZAB. For methodological notes and further information: https://bibb-dspace.bibb.de/jspui/handle/BIBB/779225

4.3 %



